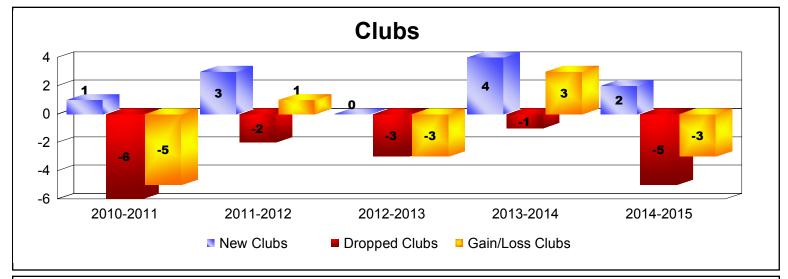
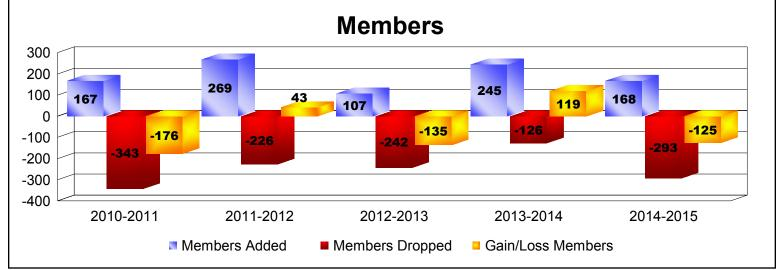
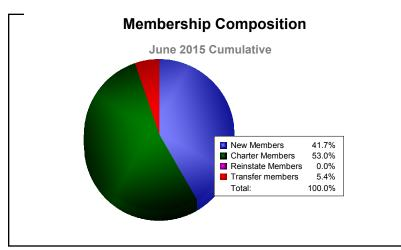
District 117 A

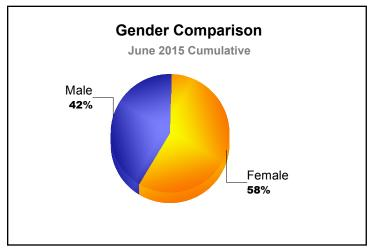
As of June 2015 Cumulative

Year	New Clubs	Dropped Clubs	Gain/ Loss Clubs	New Members	Charter Members	Reinstate Members	Transfer Members	Total Member Added	Total Members Dropped	Gain/ Loss Members
2010-2011	1	-6	-5	92	24	33	18	167	-343	-176
2011-2012	3	-2	1	102	71	86	10	269	-226	43
2012-2013	0	-3	-3	86	0	2	19	107	-242	-135
2013-2014	4	-1	3	114	112	4	15	245	-126	119
2014-2015	2	-5	-3	70	89	0	9	168	-293	-125
Average	2	-3	-1	93	59	25	14	191	-246	-55









MBR0065 Page 1 of 1 7/23/2015 9:09:10AM